

# UnitedHealthcare Community Plan - Mississippi

# CAHPS® ECHO 3.0 Adult Medicaid Report

March 2022



3975 Research Park Drive Ann Arbor, MI 48108

Using This Report	
Executive Summary	5 
Methodology	7
Priority Matrices Composites   Composite Items Composite Items   Getting Treatment Quickly Getting Treatment Quickly   How Well Clinicians Communicate Getting Treatment and Information from the Plan   Getting Treatment and Information from the Plan Information about Treatment Options   Overall Ratings Rating of counseling or treatment	
Composites   Getting Treatment Quickly   How Well Clinicians Communicate   Getting Treatment and Information from the Plan   Perceived Improvement   Information about Treatment Options   Single Item Measures   Usually or always seen within 15 minutes of appointment time   Told about side effects of medication   Talked about including family and friends in treatment   Given as much information as wanted to manage condition   Given information about rights as a patient   Felt that they could refuse a specific type of treatment   Confident about privacy of treatment information   Care responsive to cultural needs   A lot or somewhat helped by treatment   Told about other ways to get treatment after benefits were used up	
Responses by Question	25

### Appendix A: Sample Questionnaire

## **Using This Report**

Results from the CAHPS® ECHO 3.0 Survey for adult Medicaid enrollees provide a comprehensive tool for assessing consumers' experiences with their behavioral health care. DataStat, Inc., conducted the survey on behalf of the Mississippi Coordinated Access Network (MississippiCAN).

The instrument selected for the survey was the Adult Experience of Care and Health Outcomes (ECHO) Survey 3.0, the CAHPS® behavioral health survey for use in assessing the performance of health plans. The survey instrument used for the Mississippi adult Medicaid survey project consisted of fifty-one core questions.

The majority of questions addressed domains of member experience such as getting treatment quickly, how well clinicians communicate, getting treatment and information from the plan, perceived improvement, information about treatment options, and overall satisfaction with counseling and treatment.

This report is designed to allow the MississippiCAN and the participating health plans to identify key opportunities for improving members' experiences. Member responses to survey questions are summarized as achievement scores. Responses that indicate a positive experience are labeled as achievements, and an achievement score is computed as the proportion of responses qualifying as achievements. In general, somewhat positive responses are included with positive responses as achievements. For example, a member response of "Usually" or "Always" to the question "... when you needed counseling or treatment right away, how often did you see someone as soon as you wanted?" is considered an achievement, and the achievement score for this question is equal to the proportion of respondents who answered the question with "Usually" or "Always". Because achievement scores for survey questions are computed as the proportion of members who indicate a positive experience, the lower the achievement score, the greater the need for the health plan to improve.

Achievement scores are computed and reported for all pertinent survey items. In addition, composite scores are built from achievements for groups of survey items that make up broad domains of members' experience: getting treatment quickly, how well clinicians communicate, getting treatment and information from the plan, perceived improvement and information about treatment options.

The CAHPS® ECHO survey results are presented here in a format that is optimized for use in practical decision-making. Specifically, these reports can:

1. Assist health plans in identifying strengths and weaknesses in their quality of care and services.

2. Provide health plans with a way to assess where resources can best be allocated to improve weaknesses.

3. Show health plans the effects of their efforts to improve over time.

In the *Composites* section of the report, composite scores and the achievement scores for their component questionnaire items are presented in the form of bar charts to facilitate comparison of scores across health plans or time.

Correlations with counseling or treatment satisfaction are computed for each composite score and each achievement score of the composite's individual questionnaire items. In the *Priority Matrices* section of the report, these correlations are plotted against the achievement scores to help isolate specific areas where improvement efforts might have the greatest chance of increasing counseling or treatment satisfaction among members.

**Copyright Notice:** DataStat has created the format and organization of this report and retains that as its sole property, holds the copyright on that portion of the report and conveys no interest in that portion of the report. Users of this report expressly agree not to copy or otherwise disseminate the format or organization which are DataStat's sole property without DataStat's written permission.

CAHPS® is a registered trademark of the Agency for Healthcare Research and Quality (AHRQ).

Statistical significance tests were run comparing MississippiCAN overall scores with each health plan score. Comparisons are presented in the *Executive Summary* and *Graphs* sections of the report.

Conclusions based on the information presented in this report should be tempered by a few caveats. First, for some survey items, relatively small numbers of responses could be collected due to skip patterns inherent in the instrument. Conclusions based on analysis of fewer than 30 observations should be viewed with caution. Second, in some of the data presentations included in this report, correlation coefficients are computed to explore the relationship between different measures. High correlations, however, do not necessarily indicate causation.

### **Executive Summary**

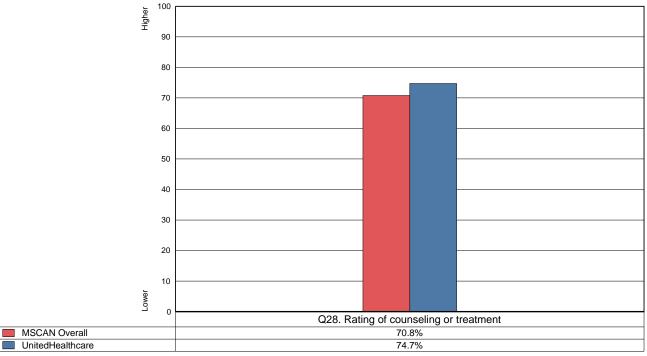
This report offers the findings from the Experience of Care and Behavioral Health Outcomes (ECHO) Survey developed by AHRQ. The purpose of the survey is to learn about the experiences of adult and child members after receiving counseling or treatment from a provider. It addresses key topics such as access to counseling and treatment, provider communication, plan information, and overall rating of counseling and treatment received. The results of this survey are used to give feedback to the plan to help improve the quality of care.

The following pages summarize the findings of an adult survey conducted for MississippiCAN. Attempts were made to survey 1,183 enrollee households by mail during the period from October 26, 2021 through February 16, 2022, using a standardized survey procedure and questionnaire.

#### SUMMARY OF OVERALL RATING QUESTION

Response options for the counseling or treatment rating question range from 0 (worst) to 10 (best). In the table below, ratings of 8, 9, or 10 are considered achievements, and the achievement score is presented as a proportion of enrollees whose response was an achievement.

The MississippiCAN overall rating is presented along with your plan's rating. Statistical testing is performed between the MississippiCAN overall score and the plan score. A significantly higher or lower score is indicated by an arrow above the bar.



#### **Overall Rating Question**

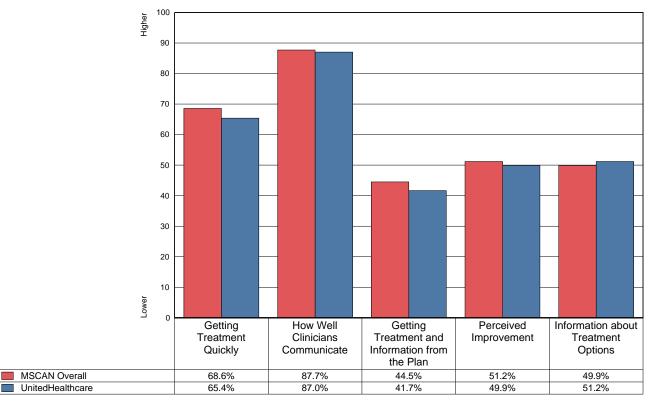
★↓ Statistically significantly higher/lower than MSCAN Overall

#### SUMMARY OF COMPOSITES

For each of five domains of member experience, Getting Treatment Quickly, How Well Clinicians Communicate, Getting Treatment and Information from the Plan, Perceived Improvement, and Information about Treatment Options, a composite score is calculated. The composite scores are intended to give a summary assessment of how UnitedHealthcare Community Plan - Mississippi performed across the domain.

MississippiCAN overall composite scores are presented along with the composite scores for the plan. Statistical testing is performed between the MississippiCAN overall score and the plan score. A significantly higher or lower score is indicated by an arrow above the bar. For details on how statistical testing was conducted, please see the Methodology section of the report.

In the table below, proportions of positive responses are reported as achievement scores. For the Getting Treatment Quickly and How Well Clinicians Communicate composites, responses of "Usually" or "Always" are considered achievements. For the Getting Treatment and Information from the Plan composite, responses of "Not a problem" are considered achievements. For the Perceived Improvement composite, responses of "Much better" or "A little better" are considered achievements. Responses of "Yes" are considered achievements for the Information about Treatment Options.



Composites

★↓ Statistically significantly higher/lower than MSCAN Overall

# **Sample Disposition**

	UnitedHealthcare Community Plan - Mississippi
First mailing - sent	1183
First mailing - usable and eligible survey returned	127
Second mailing - sent	980
Second mailing - usable and eligible survey returned	50
Third mailing - sent	832
Third mailing - usable and eligible survey returned	35
Total - usable and eligible surveys	212
Ineligible: According to population criteria <sup>1</sup>	43
Ineligible: Language barrier	0
Ineligible: Deceased	1
Ineligible: Mentally or physically unable to complete survey	1
Bad / no address <sup>2</sup>	157
Refusal	1
Nonresponse <sup>3</sup>	768
Response Rate	18.6%

<sup>1</sup>Population criteria: The designated respondent must be enrolled in the health plan and meet the age requirements of the survey methodology. <sup>2</sup>No valid contact information provided in sample.

<sup>3</sup>Unavailable by mail; includes bad / no contact information

Note: Response Rate = Total Usable and Eligible Surveys / Total Cases - Total Ineligible Cases

# Key Strengths and Opportunities for Improvement

The following tables display the ten questions most highly correlated with UnitedHealthcare Community Plan - Mississippi member satisfaction with counseling and treatment (Q28), their corresponding achievement scores and correlations. Achievement scores are considered "high" when the score is 85% or higher. For the details of the correlation analysis, please see the Methodology section of the report.

Among the ten items, the five questions with the highest achievement scores are presented first as Key Strengths. These are areas that appear to matter the most to members, and where the health plan is doing well. The five questions with the lowest achievement scores are presented second, as Opportunities for Improvement. These are areas that appear to matter the most to members, but where the health plan is not doing as well and could focus quality improvement efforts.

# **Key Strengths**

Question	UnitedHealthcare Achievement Score	Correlation w/ satisfaction
Q13. Clinicians usually or always showed respect	90.6	0.60
Q15. Usually or always felt safe with clinicians	88.7	0.70
Q11. Clinicians usually or always listened carefully	88.3	0.44
Q12. Clinicians usually or always explained things	87.6	0.42
Q14. Clinicians usually or always spent enough time	84.7	0.68

# **Opportunities for Improvement**

Question	UnitedHealthcare Achievement Score	Correlation w/ satisfaction
Q39. Delays in treatment while waiting for plan approval were not a problem	36.5	0.40
Q5. Usually or always got urgent treatment as soon as needed	67.7	0.54
Q29. A lot or somewhat helped by treatment	80.1	0.74
Q22. Given as much information as wanted to manage condition	80.6	0.41
Q18. Usually or always involved as much as you wanted in treatment	82.8	0.62

# Methodology

The survey drew as potential respondents adult Medicaid enrollees over the age of 18 who received mental health, substance abuse, or intellectual and developmental disability services through the health plan within the last year. Respondents were surveyed in English, with the option to request Spanish or Vietnamese materials at the second and third survey mailings.

The survey was administered over a 16-week period using a mail-only protocol. The five-wave protocol consisted of an initial survey mailing and reminder postcard to all respondents, followed by a second survey mailing and reminder postcard to non-respondents, and finally a third survey mailing to any remaining non-respondents.

#### **Survey Milestones**

1st mailing of survey packets:Oct1st mailing of reminder postcards:Nor2nd mailing of survey packets:Nor2nd mailing of reminder postcards:Der3rd mailing of survey packets:JarMail field closed:Feb

October 26, 2021 November 2, 2021 November 30, 2021 December 7, 2021 January 11, 2022 February 16, 2022

### Sampling Frame

A total random sample of 3,549 cases was drawn of adult Medicaid enrollees from the participating plans. This consisted of a random sample of 1,183 enrollees from each plan. To be eligible, enrollees had to be over the age of 18 and have received services through the health plan within the last year prior to September 2021.

### Selection of Cases for Analysis

Surveys were considered complete if a respondent answered at least one question and their responses did not indicate that they were ineligible for the survey. Complete usable and eligible interviews were obtained from 212 UnitedHealthcare Community Plan - Mississippi enrollees, and the UnitedHealthcare Community Plan - Mississippi usable and eligible response rate was 18.6%.

### Questionnaire

The instrument selected for the survey was the CAHPS® ECHO 3.0 Adult core survey for use in assessing the performance of health plans. The survey instrument used for the MississippiCAN adult Medicaid ECHO survey project consisted of fifty-one core questions. The scored questions included seventeen composite items, ten single items, and one rating question, which addressed domains of member experience such as getting treatment quickly, how well clinicians communicate, getting treatment and information from the plan, perceived improvement, information about treatment options, and satisfaction with counseling or treatment.

### **Definition of Achievement Scores**

Member responses to survey questions are summarized as achievement scores. Responses that indicate a positive experience are labeled as achievements, and an achievement score is computed equal to the proportion of responses qualifying as achievements. In general, somewhat positive responses are included with positive responses as achievements. For example, member responses of "Usually" or "Always" for items with the response options "Never", "Sometimes", "Usually", and "Always" are considered achievements, and responses of "8", "9", or "10" to rating questions on a scale of "0" to "10" are also considered achievements. Because achievement scores for survey questions are computed as the proportion of enrollees who indicate a positive experience, the lower the achievement score, the greater the need for the health plan to improve. See the *Responses by Question* section for assignment of achievement responses for each question.

#### Composites

Five composite scores summarize responses in key areas: Getting Treatment Quickly, How Well Clinicians Communicate, Getting Treatment and Information from the Plan, Perceived Improvement and Information about Treatment Options. Following is a list of the questions that comprise each composite, with a short description of the responses considered an achievement for each question:

#### Getting Treatment Quickly

- Q3. Usually or always got help by telephone
- Q5. Usually or always got urgent treatment as soon as needed
- Q7. Usually or always got appointment as soon as wanted

#### **How Well Clinicians Communicate**

- Q11. Clinicians usually or always listened carefully
- Q12. Clinicians usually or always explained things
- Q13. Clinicians usually or always showed respect
- Q14. Clinicians usually or always spent enough time
- Q15. Usually or always felt safe with clinicians
- Q18. Usually or always involved as much as you wanted in treatment

#### Getting Treatment and Information from the Plan

- Q39. Delays in treatment while waiting for plan approval were not a problem
- Q41. Getting help from customer service was not a problem

#### **Perceived Improvement**

- Q31. Much better or a little better able to deal with daily problems compared to 1 year ago
- Q32. Much better or a little better able to deal with social situations compared to 1 year ago
- Q33. Much better or a little better able to accomplish things compared to 1 year ago
- Q34. Much better or a little better able to deal with symptoms or problems compared to 1 year ago

#### Information about Treatment Options

- Q20. Told about self-help or consumer run programs
- Q21. Told about different treatments that are available for condition

The composite scores presented in this report are calculated using a member-level scoring algorithm. First, an average of achievements is calculated for each member that appropriately answered at least one question in the composite. A composite achievement score is then calculated by taking the mean of those individual member averages.

The "N" presented with the composite score is the number of members who appropriately answered at least one question in that composite.

### **Correlation to Satisfaction**

To understand the relationship between performance in particular areas of member experience and overall satisfaction with counseling or treatment, correlations are computed between responses to specific performance-related items and Q28, which is the rating question in the survey instrument measuring overall satisfaction with counseling or treatment. The particular correlation computed is Pearson's Correlation Coefficient, which takes on values between -1 and 1. In the context of this report, coefficients greater than or equal to .4 are more highly correlated with satisfaction (medium to high); coefficients less than .4 represent lower correlations with satisfaction (medium to low).

### **Statistical Testing**

UnitedHealthcare Community Plan - Mississippi 2021 results are compared to each plan's results, with significance testing. Statistically significant differences between scores were determined using binomial and t-tests. If the test was valid, a significance level of .05 or less was considered statistically significant and " $\uparrow$ " or " $\downarrow$ " was placed at the end/top of the appropriate bar. Tests were considered valid when the number of cases used to compute each score was 30 or greater, and there was non-zero variation in the tested groups.

### PRIORITY MATRICES

Priority matrices help focus improvement activities by graphically juxtaposing two kinds of information: the magnitude of health plan achievement scores and their Pearson correlation with overall counseling or treatment satisfaction. Overall satisfaction with counseling or treatment is based on Q28, which asks respondents to rate their experience with their counseling or treatment, using a 0-10 scale, from "Worst counseling or treatment possible" to "Best counseling or treatment possible". Achievement scores are plotted against their correlation with overall counseling or treatment satisfaction.

With respect to achievement scores, higher scores are obviously better. With respect to correlations however, their magnitude is best considered not in terms of better or worse, but rather in terms of importance. In the context of quality improvement activities, the most important composites are those which are most highly correlated with overall counseling and treatment satisfaction. For example, if one composite is more highly correlated with overall counseling and treatment satisfaction than the others, improving service in that particular area is more likely to improve ratings of overall counseling and treatment satisfaction over time. Conversely, if an item is weakly correlated with overall counseling and treatment satisfaction, altering services in that domain won't significantly alter ratings of counseling and treatment.

For the purposes of the priority matrix, an achievement score is considered "high" when the score is 85% or higher. Correlation coefficients greater than or equal to .4 are considered "highly correlated" with counseling and treatment satisfaction; coefficients less than .4 are considered lower correlations with counseling and treatment satisfaction. The plot of scores against correlations thus falls into a fourquadrant matrix, where the four quadrants are determined by an 85% score horizontal axis and a .4 correlation vertical axis.

Overall Satisfaction**	High	<b>Top Priority</b> Low achievement scores on items highly associated with counseling or treatment satisfaction. <b>Deserve further scrutiny</b>	High Priority Already doing very well on items highly correlated with counseling or treatment satisfaction. Could decide to try to do even better. Maintain high performance
Ç th		Medium Priority	Low Priority
÷		inculaint fronty	Low Priority
Association with	Low	Low achievement scores on items only slightly associated with counseling or treatment satisfaction.	Doing very well on items not highly correlated with counseling or treatment satisfaction.

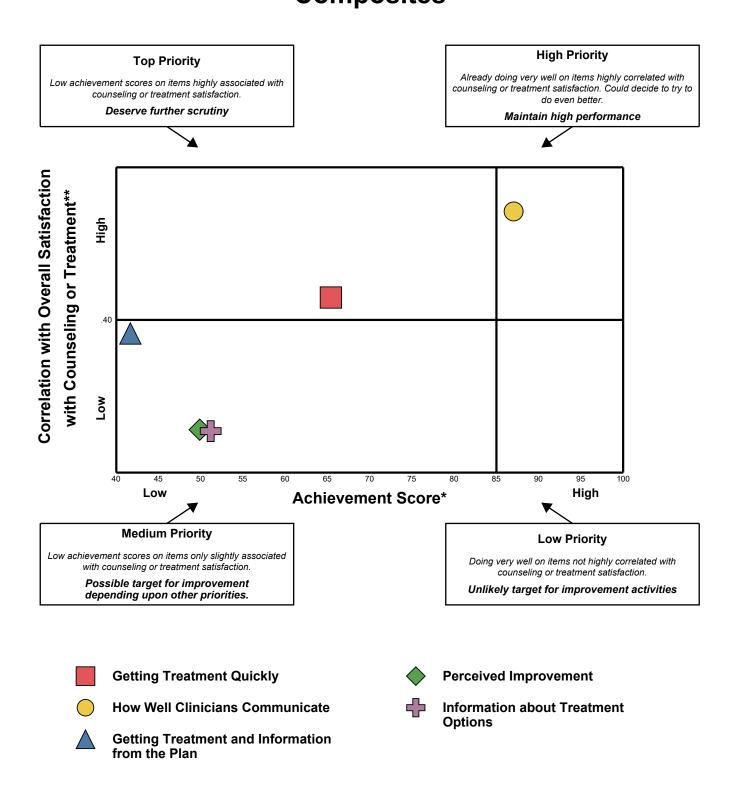
Low

High

**Achievement Score\*** 

- \* An achievement score is ranked "high" when score is 85 or higher.
- \*\* An association with Overall Satisfaction is ranked "high" when correlation is .4 or higher.

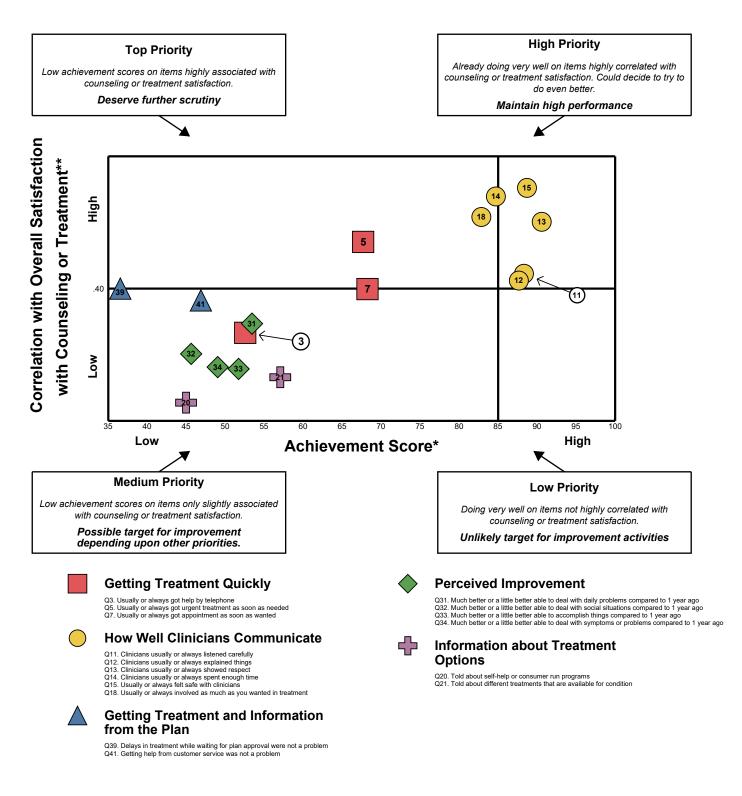
# Priority Matrix Composites



- \* An achievement score is ranked "high" when score is 85 or higher.
- \*\* An association with Overall Satisfaction is ranked "high" when correlation is .4 or higher.

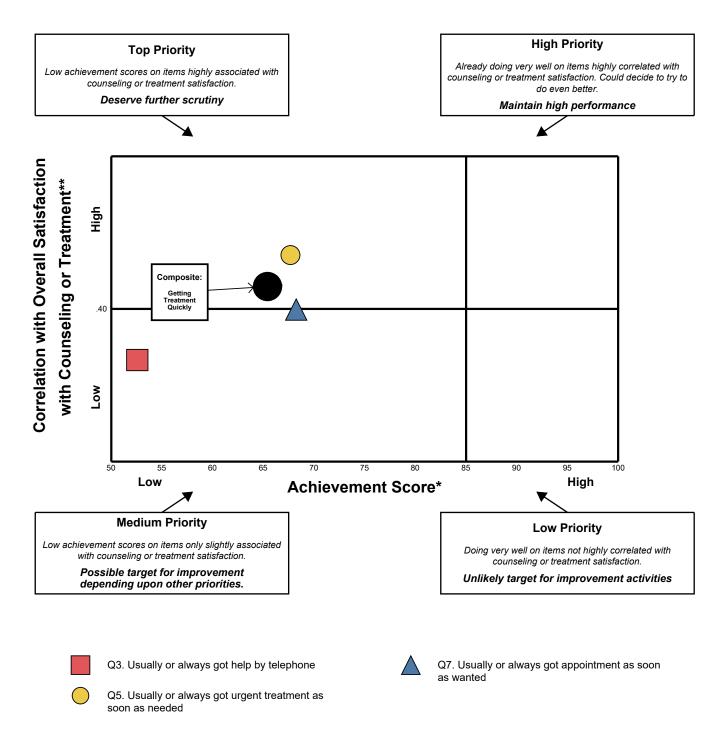
# Priority Matrix

# **Composite Items**



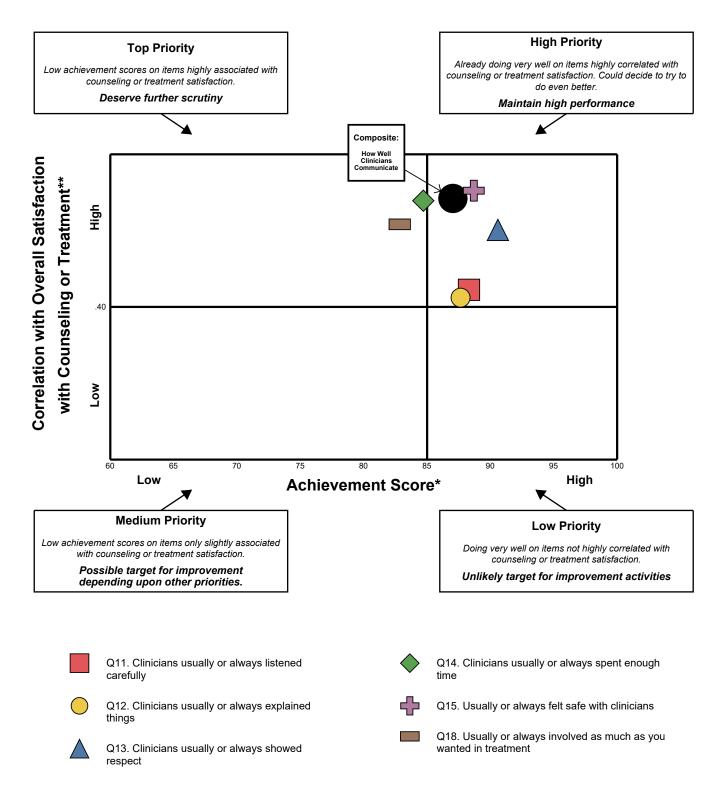
- \* An achievement score is ranked "high" when score is 85 or higher.
- \*\* An association with Overall Satisfaction is ranked "high" when correlation is .4 or higher.

# **Getting Treatment Quickly**



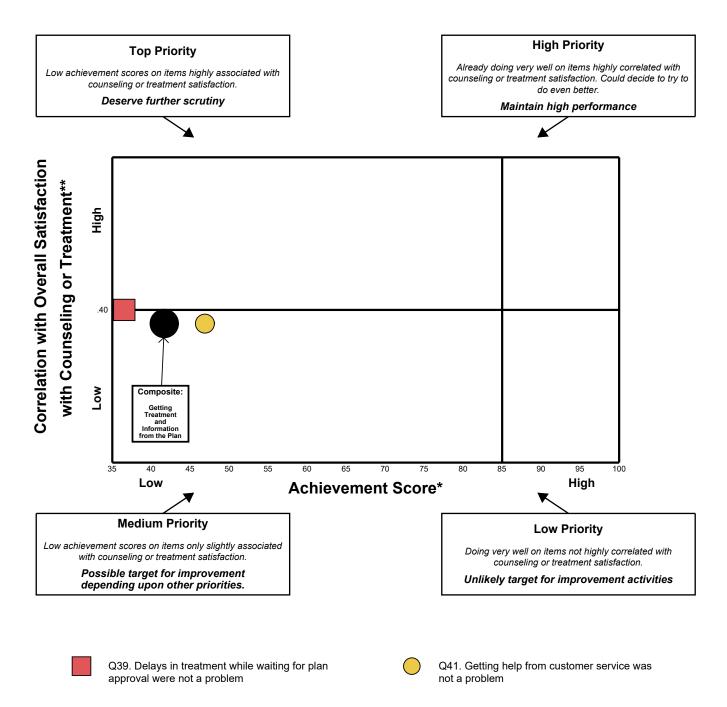
- \* An achievement score is ranked "high" when score is 85 or higher.
- \*\* An association with Overall Satisfaction is ranked "high" when correlation is .4 or higher.

# **How Well Clinicians Communicate**



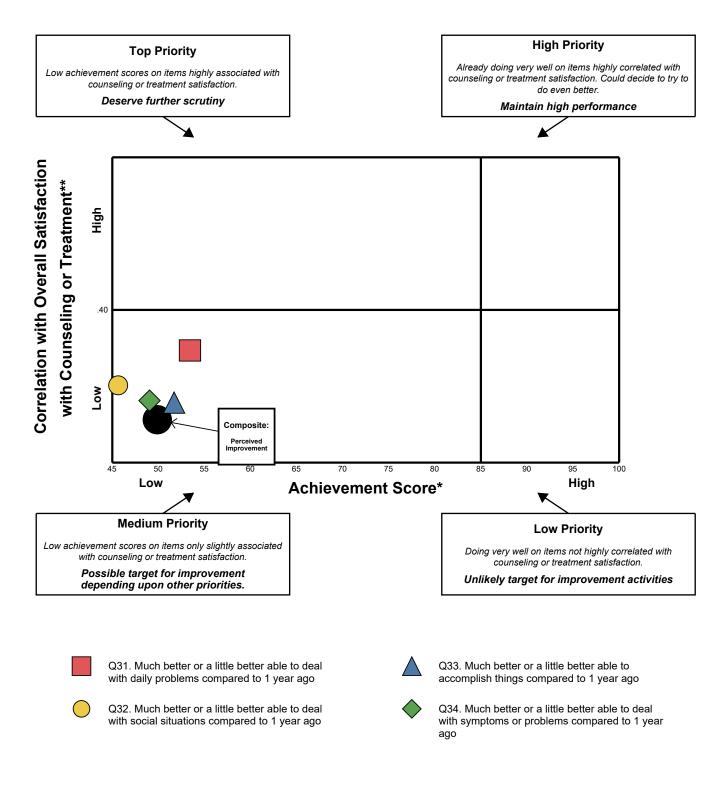
- \* An achievement score is ranked "high" when score is 85 or higher.
- \*\* An association with Overall Satisfaction is ranked "high" when correlation is .4 or higher.

# **Getting Treatment and Information from the Plan**



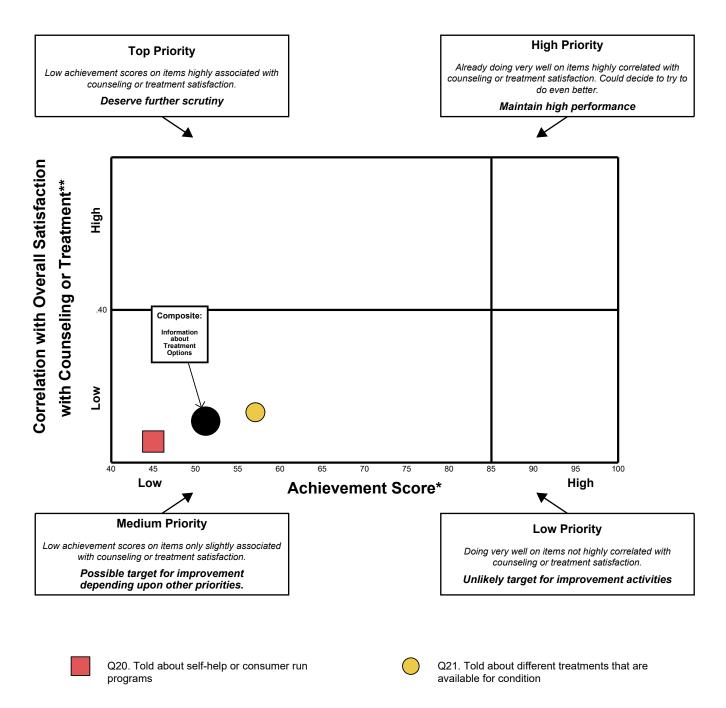
- \* An achievement score is ranked "high" when score is 85 or higher.
- \*\* An association with Overall Satisfaction is ranked "high" when correlation is .4 or higher.

# **Perceived Improvement**



- \* An achievement score is ranked "high" when score is 85 or higher.
- \*\* An association with Overall Satisfaction is ranked "high" when correlation is .4 or higher.

# **Information about Treatment Options**

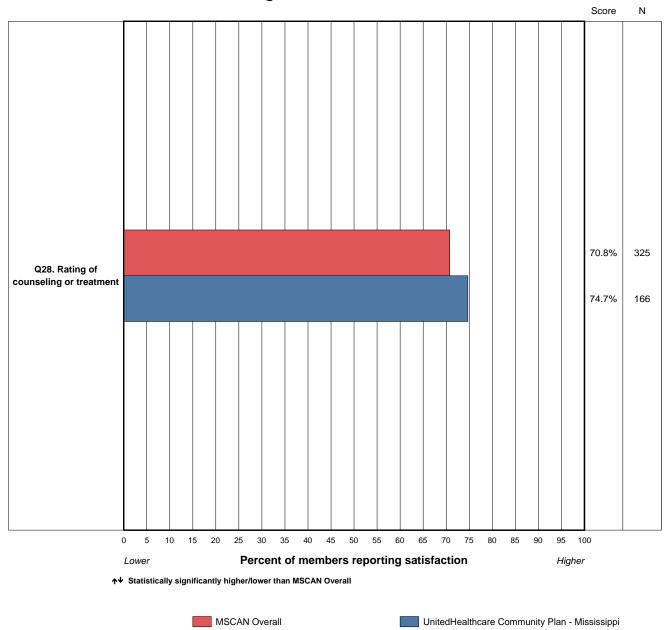


- \* An achievement score is ranked "high" when score is 85 or higher.
- \*\* An association with Overall Satisfaction is ranked "high" when correlation is .4 or higher.

# **Overall Rating Questions**

The CAHPS® ECHO 3.0 Adult survey uses a 0-10 rating for assessing overall experience with counseling and treatment. In the table below, proportions of respondents assigning ratings of 8, 9, or 10 are reported as achievement scores. Alternate top box scoring of 9 or 10 are presented as hollow bars.

The MississippiCAN overall score is compared to the plan's score. Statistical testing is run between the plan score data and the MississippiCAN overall score, with an arrow beside the plan's bar if applicable.



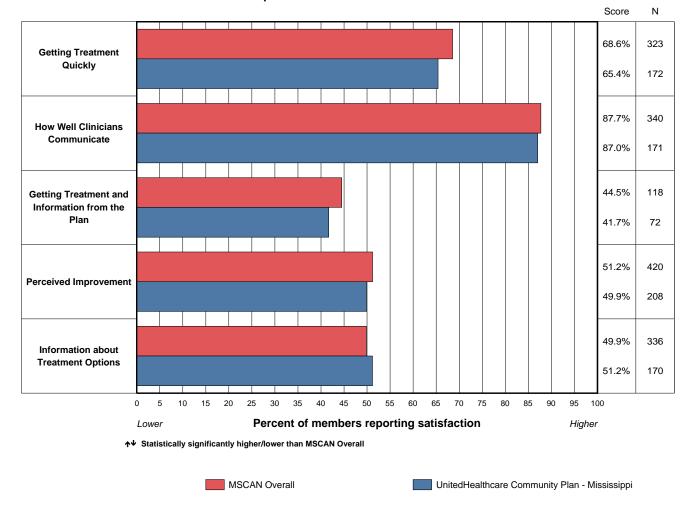
**Overall Rating Questions - Achievement Scores** 

# COMPOSITES

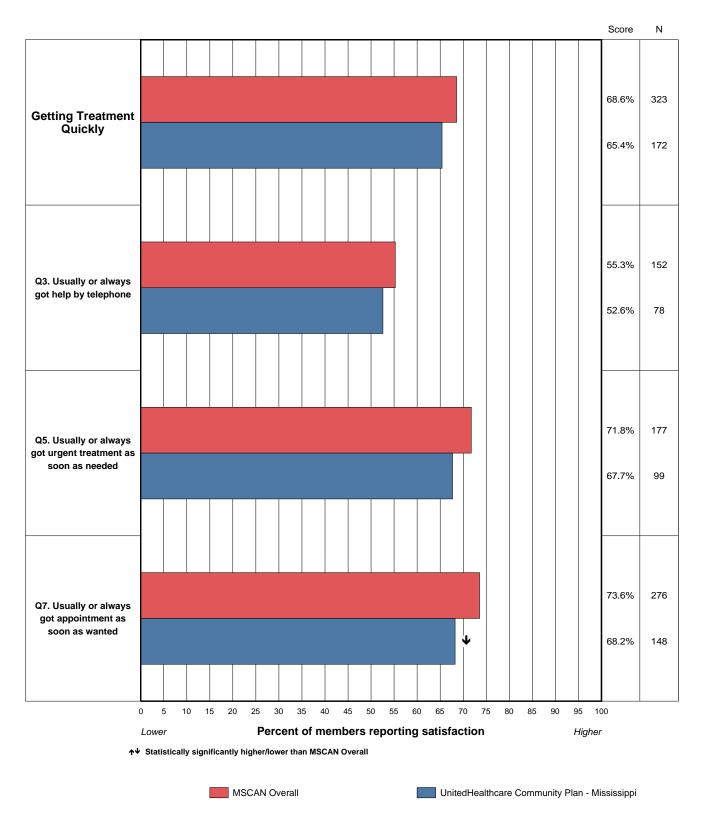
Each achievement-related question from the survey is grouped with other questions that relate to the same broad domain of performance. For example, the domain "Getting Treatment Quickly" includes questions about how often respondents were able to get needed help, treatment, and appointments quickly.

The achievement scores presented on the following pages reflect responses of "Usually" or "Always" to the questions comprising the Getting Treatment Quickly and the How Well Clinicians Communicate composites; "Not a problem" to the Getting Treatment and Information from the Plan composite; "Much better" or "A little better" to the Perceived Improvement composite and "Yes" to the Information about Treatment Options composite. Alternate top box scoring is presented when applicable as hollow bars.

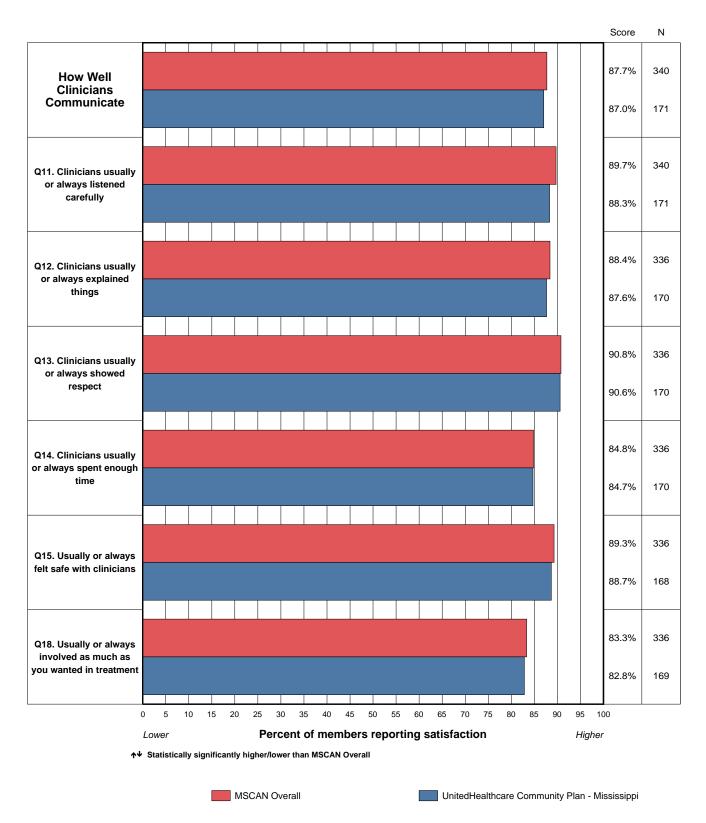
The MississippiCAN overall score is compared to the plan's score. Statistical testing is run between the plan score data and the MississippiCAN overall data, with an arrow beside the plan's bar if applicable. For full detail of response options for each question and which responses qualify as achievements, please refer to the *Responses by Question* section.



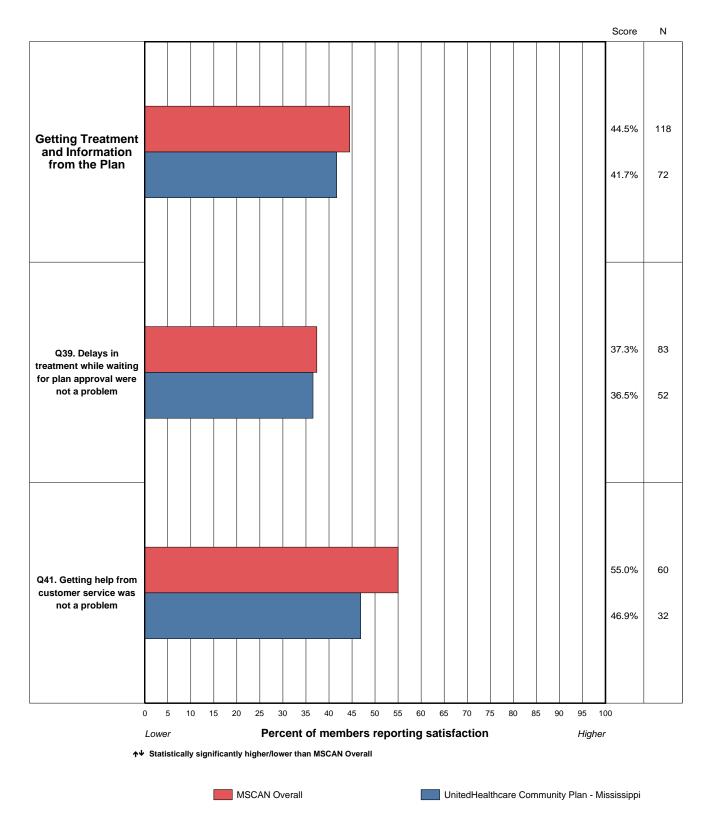
### **Composites - Achievement Scores**



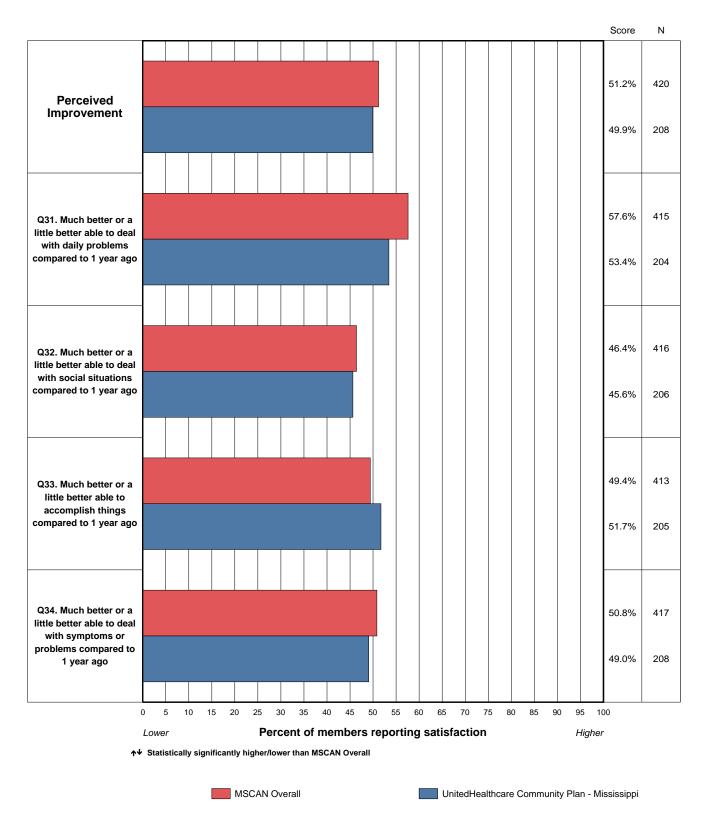
### Getting Treatment Quickly - Achievement Scores



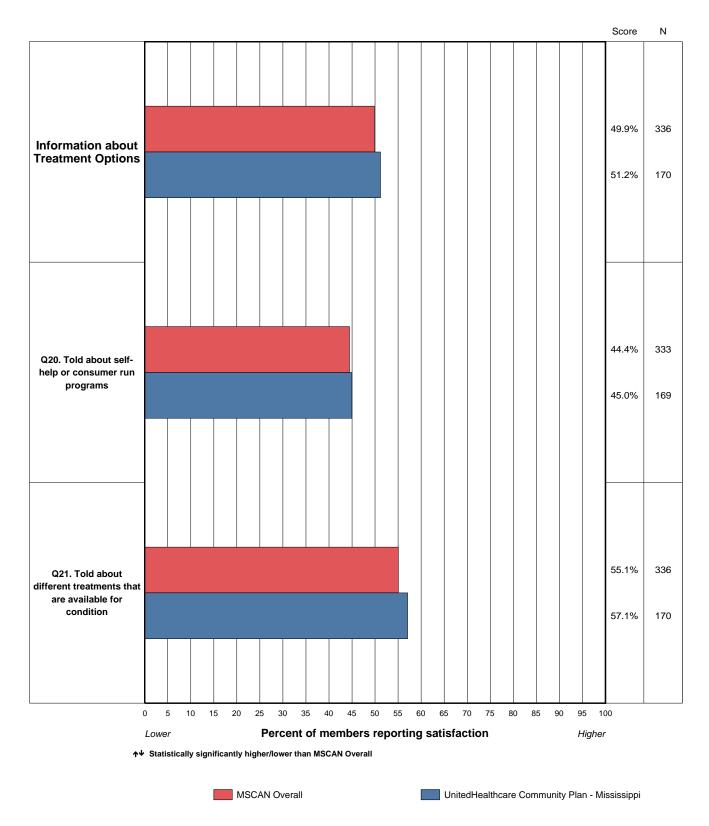
#### How Well Clinicians Communicate - Achievement Scores



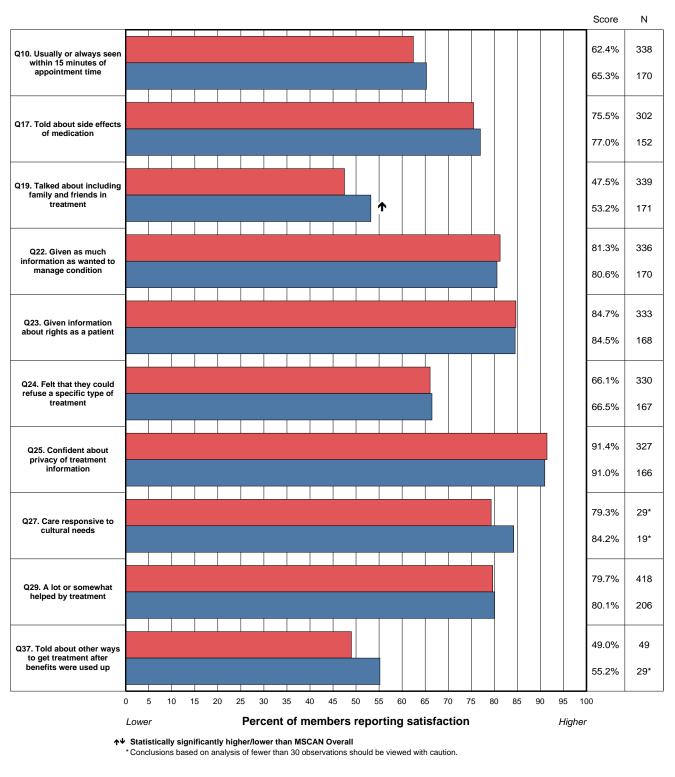
### Getting Treatment and Information from the Plan - Achievement Scores



### Perceived Improvement - Achievement Scores



### Information about Treatment Options - Achievement Scores



### Single Item Measures - Achievement Scores

MSCAN Overall

UnitedHealthcare Community Plan - Mississippi

# **Responses by Question**

### Personal or Family Counseling

People can get counseling, treatment or medicine for many different reasons, such as:

- · For feeling depressed, anxious, or "stressed out"
- Personal problems (like when a loved one dies or when there are problems at work)
- Family problems (like marriage problems or when parents and children have trouble getting along)
- Needing help with drug or alcohol use
- For mental or emotional illness
- Q1. In the last 12 months, did you get counseling, treatment or medicine for any of these reasons?

		UnitedHealthcare	
	N	%	
Yes	189	100.0%	
No	0	0.0%	
Total	189	100.0%	
Not Answered	23		

### Your Counseling and Treatment in the Last 12 Months

The next questions ask about your counseling or treatment. Do not include counseling or treatment during an overnight stay or from a self-help group.

Q2. In the last 12 months, did you call someone to get professional counseling on the phone for yourself?

	UnitedH	lealthcare %
Yes	80	39.8%
No	121	60.2%
Total	201	100.0%
Not Answered	11	

Q3. In the last 12 months, how often did you get the professional counseling you needed on the phone?

	-	nitedHe	althcare %
Never		7	9.0%
Sometimes		30	38.5%
● Usually		14	17.9%
Always		27	34.6%
Total		78	100.0%
Not Answered		2	
Reporting Category	Getting Trea	atment	Quickly
Achievement Score		52.56%	
Correlation with Satisfaction		0.266	
Priority Rating		Med	ium

#### Q4. In the last 12 months, did you need counseling or treatment right away?

	UnitedHo N	ealthcare %
Yes	100	48.5%
No	106	51.5%
Total	206	100.0%
Not Answered	6	

Q5. In the last 12 months, when you needed counseling or treatment right away, how often did you see someone as soon as you wanted?

	UnitedH	ealthcare
	N	%
Never	6	6.1%
Sometimes	26	26.3%
● Usually	22	22.2%
Always	45	45.5%
Total	99	100.0%
Not Answered	1	
Reporting Category Getting	Treatmen	t Quickly
Achievement Score	67.68%	
Correlation with Satisfaction	0.541	
Priority Rating	т	ор

○ *Response scored as:* ● Achievement ● Room for improvement

Q6. In the last 12 months, not counting times you needed counseling or treatment right away, did you make any appointments for counseling or treatment?

	United	UnitedHealthcare	
	Ν	%	
Yes	156	76.1%	
No	49	23.9%	
Total	205	100.0%	
Not Answered	7		

Q7. In the last 12 months, not counting times you needed counseling or treatment right away, how often did you get an appointment for counseling or treatment as soon as you wanted?

		UnitedH	ealthcare
		N	%
Never		8	5.4%
Sometimes		39	26.4%
Usually		31	20.9%
Always		70	47.3%
Total		148	100.0%
Not Answered		8	
Reporting Category	Getting	Freatmen	t Quickly
Achievement Score		68.	24%
Correlation with Satisfaction		0.398	
Priority Rating		Mee	dium

# Q8. In the last 12 months, how many times did you go to an emergency room or crisis center to get counseling or treatment for yourself?

	UnitedH	ealthcare %
		70
None	146	70.5%
1 time	19	9.2%
2 times	19	9.2%
3 or more times	23	11.1%
Total	207	100.0%
Not Answered	5	

O *Response scored as:* Achievement Room for improvement

Q9. In the last 12 months (not counting emergency rooms or crisis centers), how many times did you go to an office, clinic, or other treatment program to get counseling, treatment or medicine for yourself?

	UnitedHealthca	
	N	%
None	31	15.3%
1 to 10 times	131	64.9%
11 to 20 times	29	14.4%
21 or more times	11	5.4%
Total	202	100.0%
Not Answered	10	

#### Q10. In the last 12 months, how often were you seen within 15 minutes of your appointment?

	United	Healthcare	
	N	%	
Never	25	14.7%	
Sometimes	34	20.0%	
Usually	49	28.8%	
● Always	62	36.5%	
Total	170	100.0%	
Not Answered	1		
Reporting Category	Si	ngle Items	
Achievement Score	65	65.29%	
Correlation with Satisfaction	C	.303	
Priority Rating	м	Medium	

The next questions are about all the counseling or treatment you got in the last 12 months during office, clinic, and emergency room visits as well as over the phone. Please do the best you can to include all the different people you went to for counseling or treatment in your answers.

Q11. In the last 12 months, how often did the people you went to for counseling or treatment listen carefully to you?

	United	Healthcare	
	N	%	
Never	6	3.5%	
Sometimes	14	8.2%	
Usually	32	18.7%	
Always	119	69.6%	
Total	171	100.0%	
Not Answered	0		
Reporting Category	How Well Clinicians Cor	nmunicate	
Achievement Score	88	88.30%	
Correlation with Satisfaction	(	0.445	
Priority Rating		High	

O Response scored as: Achievement Room for improvement

Q12. In the last 12 months, how often did the people you went to for counseling or treatment explain things in a way you could understand?

	U	JnitedHe	ealthcare
		Ν	%
Never		7	4.1%
Sometimes		14	8.2%
Usually		40	23.5%
Always		109	64.1%
Total		170	100.0%
Not Answered		1	
Reporting Category	How Well Clinician	ns Comr	nunicate
Achievement Score		87.65%	
Correlation with Satisfaction		0.424	
Priority Rating		High	

# Q13. In the last 12 months, how often did the people you went to for counseling or treatment show respect for what you had to say?

		UnitedH	ealthcare
		Ν	%
Never		2	1.2%
Sometimes		14	8.2%
● Usually		19	11.2%
Always		135	79.4%
Total		170	100.0%
Not Answered		1	
Reporting Category	How Well Cliniciar	ns Comr	nunicate
Achievement Score		90.59%	
Correlation with Satisfaction		0.602	
Priority Rating		Hi	gh

○ *Response scored as:* ● Achievement ● Room for improvement

Q14. In the last 12 months, how often did the people you went to for counseling or treatment spend enough time with you?

	Uni	UnitedHealthc	
		Ν	%
Never		5	2.9%
Sometimes		21	12.4%
Usually		40	23.5%
Always		104	61.2%
Total		170	100.0%
Not Answered		1	
Reporting Category	How Well Clinicians	Comm	nunicate
Achievement Score		84.71%	
Correlation with Satisfaction		0.679	
Priority Rating		Тор	

# Q15. In the last 12 months, how often did you feel safe when you were with the people you went to for counseling or treatment?

	l	UnitedHealtho	
		Ν	%
Never		4	2.4%
Sometimes		15	8.9%
Usually		27	16.1%
● <u>A</u> lways		122	72.6%
Total		168	100.0%
Not Answered		3	
Reporting Category	How Well Clinician	ns Comr	nunicate
Achievement Score		88.69%	
Correlation with Satisfaction		0.705	
Priority Rating		High	

#### Q16. In the last 12 months, did you take any prescription medicines as part of your treatment?

	UnitedH N	lealthcare %
Yes	156	92.9%
No	12	7.1%
Total	168	100.0%
Not Answered	3	

O *Response scored as:* Achievement Room for improvement

Q17. In the last 12 months, were you told what side effects of those medicines to watch for?

	UnitedH N	lealthcare %	
Yes	117	77.0%	
No	35	23.0%	
Total	152	100.0%	
Not Answered	4		
Reporting Category	Sin	igle Items	
Achievement Score	76	.97%	
Correlation with Satisfaction	0.	287	
Priority Rating	Me	Medium	

#### Q18. In the last 12 months, how often were you involved as much as you wanted in your counseling or treatment?

	Uni	nitedHe	ealthcare
		Ν	%
Never		6	3.6%
Sometimes		23	13.6%
● Usually		46	27.2%
Always		94	55.6%
Total		169	100.0%
Not Answered		2	
Reporting Category	How Well Clinicians	Comn	nunicate
Achievement Score		82.84%	
Correlation with Satisfaction		0.616	
Priority Rating		Тор	

Q19. In the last 12 months, did anyone talk to you about whether to include your family or friends in your counseling or treatment?

	UnitedH	lealthcare
	N	%
Yes	91	53.2%
No	80	46.8%
Total	171	100.0%
Not Answered	0	
Reporting Category	Sin	gle Items
Achievement Score	53.22%	
Correlation with Satisfaction	0.154	
Priority Rating	Medium	

○ *Response scored as:* ● Achievement ● Room for improvement

Q20. In the last 12 months, were you told about self-help or support groups, such as consumer-run groups or 12-step programs?

	U	UnitedHealthca	
		Ν	%
Yes		76	45.0%
No		93	55.0%
Total		169	100.0%
Not Answered		2	
Reporting Category	Information about Tre	eatment	Options
Achievement Score		44.9	97%
Correlation with Satisfaction		0.055	
Priority Rating		Medium	

# Q21. In the last 12 months, were you given information about different kinds of counseling or treatment that are available?

	-	itedHe N	ealthcare %
Yes		97	57.1%
No		73	42.9%
Total		170	100.0%
Not Answered		1	
Reporting Category	Information about Treat	tment	Options
Achievement Score		57.0	06%
Correlation with Satisfaction		0.132	
Priority Rating		Medium	

Q22. In the last 12 months, were you given as much information as you wanted about what you could do to manage your condition?

	UnitedHealthca	
	N	%
Yes	137	80.6%
No	33	19.4%
Total	170	100.0%
Not Answered	1	
Reporting Category	Sin	gle Items
Achievement Score	80.	59%
Correlation with Satisfaction	0.412	
Priority Rating	Тор	

○ *Response scored as:* ● Achievement ● Room for improvement

Q23. In the last 12 months, were you given information about your rights as a patient?

	UnitedH N	lealthcare %	
• Yes	142	84.5%	
• No	26	15.5%	
Total	168	100.0%	
Not Answered	3		
Reporting Category	Sin	gle Items	
Achievement Score	84.	84.52%	
Correlation with Satisfaction	0.	0.183	
Priority Rating	Me	Medium	

#### Q24. In the last 12 months, did you feel you could refuse a specific type of medicine or treatment?

	United	UnitedHealthcare	
	N	%	
Yes	111	66.5%	
No	56	33.5%	
Total	167	100.0%	
Not Answered	4		
Reporting Category	S	ingle Items	
Achievement Score	6	66.47%	
Correlation with Satisfaction	(	0.189	
Priority Rating	N	Medium	

# Q25. In the last 12 months, as far as you know did anyone you went to for counseling or treatment share information with others that should have been kept private?

	UnitedHe N	ealthcare %	
e Yes	15	9.0%	
No	151	91.0%	
Total	166	100.0%	
Not Answered	5		
Reporting Category	Sing	gle Items	
Achievement Score	90.9	90.96%	
Correlation with Satisfaction	0.2	0.276	
Priority Rating	Lo	Low	

○ *Response scored as:* ● Achievement ● Room for improvement

Q26. Does your language, race, religion, ethnic background or culture make any difference in the kind of counseling or treatment you need?

	United N	lealthcare %
Yes	22	13.1%
No	146	86.9%
Total	168	100.0%
Not Answered	3	

#### Q27. In the last 12 months, was the care you received responsive to those needs?

	United	UnitedHealthcare	
	N	%	
Yes	16	84.2%	
No	3	15.8%	
Total	19	100.0%	
Not Answered	3		
Reporting Category	Sir	ngle Items	
Achievement Score	84	84.21%	
Correlation with Satisfaction	0	0.391	
Priority Rating	M	Medium	

*Response scored as:* Achievement **Room for improvement** 

Q28. Using any number from 0 to 10, where 0 is the worst counseling or treatment possible and 10 is the best counseling or treatment possible, what number would you use to rate all your counseling or treatment in the last 12 months?

		UnitedHealthca	
			70
	Worst counseling or treatment possible	4	2.4%
	1	1	0.6%
	2	4	2.4%
	3	1	0.6%
	4	2	1.2%
	5	11	6.6%
•	6	8	4.8%
	7	11	6.6%
0	8	30	18.1%
0	9	25	15.1%
0	Best counseling or treatment possible	69	41.6%
	Total	166	100.0%
	Not Answered	5	
	Reporting Category		Ratings
	Achievement Score	74.	70%

#### Q29. In the last 12 months, how much were you helped by the counseling or treatment you got?

	United N	Healthcare %
● Not at all	13	6.3%
A little	28	13.6%
Somewhat	53	25.7%
A lot	112	54.4%
Total	206	100.0%
Not Answered	6	
Reporting Category	Si	ngle Items
Achievement Score	80	0.10%
Correlation with Satisfaction	0	).735
Priority Rating		Тор

#### Q30. In general, how would you rate your overall mental health now?

	United N	UnitedHealthcare	
Excellent	9	4.4%	
Very good	23	11.3%	
Good	62	30.5%	
Fair	78	38.4%	
Poor	31	15.3%	
Total	203	100.0%	
Not Answered	9		

#### Q31. Compared to 12 months ago, how would you rate your ability to deal with daily problems now?

	Ū	UnitedHealthca	
		Ν	%
Much better		38	18.6%
A little better		71	34.8%
About the same		68	33.3%
A little worse		17	8.3%
Much worse		10	4.9%
Total		204	100.0%
Not Answered		8	
Reporting Category	Perceive	ed Impr	ovement
Achievement Score		53.4	43%
Correlation with Satisfaction		0.2	294
Priority Rating		Мес	dium

#### Q32. Compared to 12 months ago, how would you rate your ability to deal with social situations now?

	Unit	UnitedHealthcar	
	1	N	%
Much better		28	13.6%
A little better		66	32.0%
About the same		86	41.7%
A little worse		17	8.3%
Much worse		9	4.4%
Total	2	206	100.0%
Not Answered		6	
Reporting Category	Perceived	Impro	ovement
Achievement Score		45.6	3%
Correlation with Satisfaction		0.2	03
Priority Rating		Med	ium

Q33. Compared to 12 months ago, how would you rate your ability to accomplish the things you want to do now?

	UnitedHealthcar	
	N	%
Much better	32	15.6%
A little better	74	36.1%
About the same	73	35.6%
A little worse	14	6.8%
Much worse	12	5.9%
Total	205	100.0%
Not Answered	7	
Reporting Category Perce	ceived Imp	rovement
Achievement Score	51	.71%
Correlation with Satisfaction	0.157	
Priority Rating	Medium	

#### Q34. Compared to 12 months ago, how would you rate your problems or symptoms now?

	United	Healthcare
	N	%
Much better	35	16.8%
A little better	67	32.2%
About the same	75	36.1%
A little worse	19	9.1%
Much worse	12	5.8%
Total	208	100.0%
Not Answered	4	
Reporting Category	Perceived Im	provement
Achievement Score	4	9.04%
Correlation with Satisfaction	(	0.163
Priority Rating	N	ledium

The next questions ask about your experience with the company or organization that handles your benefits for counseling or treatment.

#### Q35. In the last 12 months, did you use up all your benefits for counseling or treatment?

	UnitedH	lealthcare
	N	%
Yes	35	17.7%
No	163	82.3%
Total	198	100.0%
Not Answered	14	

Q36. At the time benefits were used up, did you think you still needed counseling or treatment?

		lealthcare
	N	%
Yes	29	82.9%
No	6	17.1%
Total	35	100.0%
Not Answered		

#### Q37. Were you told about other ways to get counseling, treatment, or medicine?

	UnitedHo N	ealthcare %
• Yes	16	55.2%
No	13	44.8%
Total	29	100.0%
Not Answered	0	
Reporting Category	Sing	gle Items
Achievement Score	55.	17%
Correlation with Satisfaction	0.2	252
Priority Rating	Med	dium

#### Q38. In the last 12 months, did you need approval for any counseling or treatment?

	UnitedH	lealthcare
	N	%
Yes	53	26.6%
No	146	73.4%
Total	199	100.0%
Not Answered	13	

Q39. In the last 12 months, how much of a problem, if any, were delays in counseling or treatment while you waited for approval?

	Unit	UnitedHealthcar	
	Ν	N	%
A big problem		11	21.2%
A small problem		22	42.3%
Not a problem		19	36.5%
Total		52	100.0%
Not Answered		1	
Reporting Category	Getting Treatment an	nent and Informat	
Achievement Score		36.54%	
Correlation with Satisfaction		0.4	00
Priority Rating		Тор	

#### Q40. In the last 12 months, did you call customer service to get information or help about counseling or treatment?

	UnitedH N	UnitedHealthcare	
Yes	33	16.1%	
No	172	83.9%	
Total	205	100.0%	
Not Answered	7		

Q41. In the last 12 months, how much of a problem, if any, was it to get the help you needed when you called your health plan's customer service?

	Unite	UnitedHealthcar	
	N		%
A big problem		7	21.9%
A small problem		10	31.3%
Not a problem		15	46.9%
Total		32	100.0%
Not Answered		1	
Reporting Category	Getting Treatment and	l Info	ormation
Achievement Score		46.88%	
Correlation with Satisfaction		0.364	
Priority Rating		Medium	

## **Reasons for Counseling or Treatment**

Q42. In the last 12 months, was any of your counseling or treatment for personal problems, family problems, emotional illness, or mental illness?

	UnitedH N	UnitedHealthcare	
Yes	179	88.6%	
No	23	11.4%	
Total	202	100.0%	
Not Answered	10		

#### Q43. In the last 12 months, was any of your counseling or treatment for help with alcohol use or drug use?

	UnitedH	UnitedHealthcare	
	N	%	
Yes	20	9.8%	
No	184	90.2%	
Total	204	100.0%	
Not Answered	8		

## About You

#### Q44. In general, how would you rate your overall health now?

	UnitedH N	lealthcare %
Excellent	13	6.4%
Very good	25	12.3%
Good	46	22.5%
Fair Poor	89	43.6%
Poor	31	15.2%
Total	204	100.0%
Not Answered	8	

## About You (continued)

#### Q45. What is your age now?

	United	UnitedHealthcare	
	N	%	
18 to 24	36	17.2%	
25 to 34	30	14.4%	
35 to 44	41	19.6%	
45 to 54	48	23.0%	
55 to 64	48	23.0%	
65 to 74	NA	-	
75 or older	NA	-	
Total	209	100.0%	
Not Answered	3		

#### Q46. Are you male or female?

	United	UnitedHealthcare	
	N	%	
Male	82	39.2%	
Female	127	60.8%	
Total	209	100.0%	
Not Answered	3		

#### Q47. What is the highest grade or level of school that you have completed?

	UnitedHealthcare	
	N	%
8th grade or less	32	15.4%
Some high school, but did not graduate	43	20.7%
High school graduate or GED	93	44.7%
Some college or 2-year degree	32	15.4%
4-year college degree	NA	-
More than a 4-year college degree	NA	-
Total	208	100.0%
Not Answered	4	

#### Q48. Are you of Hispanic or Latino origin or descent?

	UnitedH	lealthcare %
Yes, Hispanic or Latino	NA	-
No, not Hispanic or Latino	192	96.5%
Total	199	100.0%
Not Answered	13	

## About You (continued)

#### Q49. What is your race? Please mark one or more. (Note: Percents may add to > 100%)

	United	lealthcare
	N	%
White	101	48.3%
Black or African-American	105	50.2%
Asian	0	0.0%
Native Hawaiian or other Pacific Islander	NA	-
American Indian or Alaska Native	NA	-
Other	NA	-
Total	209	100.0%
Not Answered	3	

#### Q50. Did someone help you complete this survey?

	United	UnitedHealthcare	
	Ν	%	
Yes	79	38.5%	
No	126	61.5%	
Total	205	100.0%	
Not Answered	7		

#### Q51. How did that person help you? Check all that apply. (Note: Percents may add to > 100%)

	UnitedH N	ealthcare %
Read the questions to me	54	69.2%
Wrote down the answers I gave	22	28.2%
Answered the questions for me	17	21.8%
Translated the questions into my language	4	5.1%
Helped in some other way	10	12.8%
Total	78	100.0%
Not Answered	1	



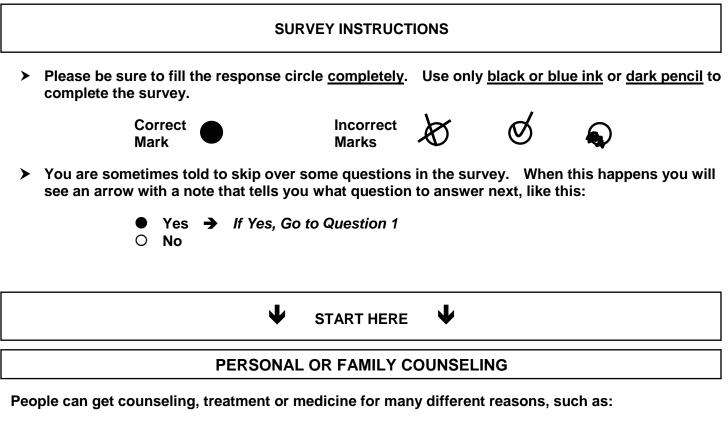


Mississippi Coordinated Access Network (MSCAN)

All information that would let someone identify you or your family will be kept private. The research staff will not share your personal information with anyone without your OK. You may choose to answer this survey or not. If you choose not to, this will not affect the benefits you get.

You may notice a barcode number on the front of this survey. This number is ONLY used to let us know if you returned your survey so we don't have to send you reminders.

If you want to know more about this study, please call 1-877-455-9243.



- For feeling depressed, anxious, or "stressed out"
- Personal problems (like when a loved one dies or when there are problems at work)
- Family problems (like marriage problems or when parents and children have trouble getting along)
- Needing help with drug or alcohol use
- For mental or emotional illness
- 1. In the last 12 months, did you get counseling, treatment or medicine for any of these reasons?
  - Yes → If Yes, go to question 2
  - No → If No, go to question 44 on page 5



### YOUR COUNSELING AND TREATMENT IN THE LAST 12 MONTHS

The next questions ask about <u>your</u> counseling or treatment. <u>Do not</u> include counseling or treatment during an overnight stay or from a self-help group.

- 2. In the last 12 months, did you <u>call</u> someone to get <u>professional counseling</u> <u>on the phone</u> for yourself?
  - O Yes
  - No → If No, go to question 4
- 3. In the last 12 months, how often did you <u>get</u> the professional counseling you needed <u>on the phone</u>?
  - O Never
  - O Sometimes
  - O Usually
  - O Always
- 4. In the last 12 months, did you need counseling or treatment <u>right away</u>?
  - O Yes
  - No → If No, go to question 6
- 5. In the last 12 months, when you needed counseling or treatment <u>right away</u>, how often did you see someone as soon as you wanted?
  - O Never
  - O Sometimes
  - O Usually
  - O Always
- 6. In the last 12 months, not counting times you needed counseling or treatment right away, did you make any <u>appointments</u> for counseling or treatment?
  - O Yes
  - No → If No, go to question 8

- 7. In the last 12 months, not counting times you needed counseling or treatment right away, how often did you get an appointment for counseling or treatment as soon as you wanted?
  - O Never
  - O Sometimes
  - O Usually
  - O Always
- 8. In the last 12 months, how many times did you go to an <u>emergency room or crisis</u> <u>center</u> to get counseling or treatment for yourself?
  - O None
  - O 1
  - O 2
  - O 3 or more
- 9. In the last 12 months (not counting emergency rooms or crisis centers), how many times did you go to an office, clinic, or other treatment program to get counseling, treatment or medicine for yourself?
  - None → If None, go to question 29 on page 4
  - O 1 to 10
  - O 11 to 20
  - O 21 or more
- 10. In the last 12 months, how often were you seen <u>within 15 minutes</u> of your appointment?
  - O Never
  - O Sometimes
  - O Usually
  - O Always

The next questions are about <u>all</u> the counseling or treatment you got in the last 12 months during office, clinic, and emergency room <u>visits</u> as well as <u>over the phone</u>. Please do the best you can to include all the different people you went to for counseling or treatment in your answers.

- 11. In the last 12 months, how often did the people you went to for counseling or treatment <u>listen carefully to you</u>?
  - O Never
  - O Sometimes
  - O Usually
  - O Always
- 12. In the last 12 months, how often did the people you went to for counseling or treatment <u>explain things</u> in a way you could understand?
  - O Never
  - O Sometimes
  - O Usually
  - O Always
- 13. In the last 12 months, how often did the people you went to for counseling or treatment <u>show respect for what you had to say</u>?
  - O Never
  - O Sometimes
  - O Usually
  - O Always
- 14. In the last 12 months, how often did the people you went to for counseling or treatment <u>spend enough time</u> with you?
  - O Never
  - O Sometimes
  - O Usually
  - O Always
- 15. In the last 12 months, how often did you <u>feel safe</u> when you were with the people you went to for counseling or treatment?
  - O Never
  - O Sometimes
  - O Usually
  - O Always

- 16. In the last 12 months, did you take any prescription medicines as part of your treatment?
  - O Yes
  - No → If No, go to question 18
- 17. In the last 12 months, were you told what side effects of those medicines to watch for?
  - O Yes
  - O No
- 18. In the last 12 months, how often were you involved as much as you wanted in your counseling or treatment?
  - O Never
  - O Sometimes
  - O Usually
  - O Always
- 19. In the last 12 months, did anyone talk to you about <u>whether to include</u> your family or friends in your counseling or treatment?
  - O Yes
  - O No
- 20. In the last 12 months, were you told about <u>self-help or support groups</u>, such as consumer-run groups or 12-step programs?
  - O Yes
  - O No
- 21. In the last 12 months, were you given information about <u>different kinds</u> of counseling or treatment that are available?
  - O Yes
  - O No
- 22. In the last 12 months, were you given as much information as you wanted about what you could do to <u>manage</u> your condition?
  - O Yes
  - O No



- 23. In the last 12 months, were you given information about your <u>rights as a patient</u>?
  - O Yes
  - O No
- 24. In the last 12 months, did you feel you could refuse a specific type of medicine or treatment?
  - O Yes
  - O No
- 25. In the last 12 months, as far as you know did anyone you went to for counseling or treatment <u>share information</u> with others that should have been kept private?
  - O Yes
  - O No
- 26. Does your language, race, religion, ethnic background or culture make any difference in the kind of counseling or treatment you need?
  - O Yes
  - No → If No, go to question 28
- 27. In the last 12 months, was the care you received responsive to those needs?
  - O Yes
  - O No
- 28. Using <u>any number from 0 to 10</u>, where 0 is the worst counseling or treatment possible and 10 is the best counseling or treatment possible, what number would you use to rate all your <u>counseling or</u> <u>treatment</u> in the last 12 months?

0	0	0	0	0	0	0	0	0	0	0	
0	1	2	3	4	5	6	7	8	9	10	
Worst Bes											
Counseling or							Counseling or				
Treatment							Treatment				
Possible							Possible				

- 29. In the last 12 months, how much were you helped by the counseling or treatment you got?
  - O Not at all
  - O A little
  - O Somewhat
  - O A lot
- 30. In general, how would you rate your overall mental health now?
  - O Excellent
  - O Very Good
  - O Good
  - O Fair
  - O Poor
- 31. <u>Compared to 12 months ago</u>, how would you rate your ability to deal with <u>daily</u> <u>problems now</u>?
  - O Much better
  - O A little better
  - O About the same
  - O A little worse
  - O Much worse
- 32. <u>Compared to 12 months ago</u>, how would you rate your ability to deal with <u>social</u> <u>situations now</u>?
  - O Much better
  - O A little better
  - O About the same
  - O A little worse
  - O Much worse

# 33. <u>Compared to 12 months ago</u>, how would you rate your ability to <u>accomplish the</u> <u>things you want to do now</u>?

- O Much better
- O A little better
- O About the same
- O A little worse
- O Much worse

# 34. <u>Compared to 12 months ago</u>, how would you rate your <u>problems or symptoms</u> <u>now</u>?

- O Much better
- O A little better
- O About the same
- O A little worse
- O Much worse

The next questions ask about your experience with the <u>company or organization</u> that handles your benefits for counseling or treatment.

- 35. In the last 12 months, did you <u>use up all</u> <u>your benefits</u> for counseling or treatment?
  - O Yes
  - No → If No, go to question 38
- 36. At the time benefits were used up, did you think you still needed counseling or treatment?
  - O Yes
  - No → If No, go to question 38
- 37. Were you told about <u>other ways</u> to get counseling, treatment, or medicine?
  - O Yes
  - O No
- 38. In the last 12 months, did you need approval for any counseling or treatment?
  - O Yes
  - No → If No, go to question 40
- 39. In the last 12 months, how much of a problem, if any, were <u>delays</u> in counseling or treatment while you waited for approval?
  - O A big problem
  - O A small problem
  - O Not a problem

- 40. In the last 12 months, did you call <u>customer service</u> to get information or help about counseling or treatment?
  - O Yes
  - No → If No, go to question 42
- 41. In the last 12 months, how much of a problem, if any, was it to <u>get the help you</u> <u>needed</u> when you called customer service?
  - O A big problem
  - O A small problem
  - O Not a problem

### REASONS FOR COUNSELING OR TREATMENT

- 42. In the last 12 months, was any of your counseling or treatment for <u>personal</u> <u>problems, family problems, emotional</u> <u>illness, or mental illness</u>?
  - O Yes
  - O No
- 43. In the last 12 months, was any of your counseling or treatment for help with <u>alcohol use or drug use</u>?
  - O Yes
  - O No

### ABOUT YOU

#### 44. In general, how would you rate <u>your</u> <u>overall health</u> now?

- O Excellent
- O Very Good
- O Good
- O Fair
- O Poor

#### 45. What is your age now?

- O 18 to 24
- O 25 to 34
- O 35 to 44
- O 45 to 54
- O 55 to 64
- O 65 to 74
- O 75 or older

#### 46. Are you male or female?

- O Male
- O Female

## 47. What is the highest grade or level of school that you have <u>completed</u>?

- O 8th grade or less
- O Some high school, but did not graduate
- O High school graduate or GED
- O Some college or 2-year degree
- O 4-year college graduate
- O More than 4-year college degree

## 48. Are you of Hispanic or Latino origin or descent?

- O Yes, Hispanic or Latino
- O No, not Hispanic or Latino

## 49. What is your race? Please mark one or more.

- O White
- O Black or African-American
- O Asian
- O Native Hawaiian or other Pacific Islander
- O American Indian or Alaska Native
- O Other

## 50. Did someone help you complete this survey?

- Yes → If Yes, go to question 51
- No → Thank you. Please return the completed survey in the postage-paid-envelope.

- 51. How did that person help you? Check all that apply.
  - O Read the questions to me
  - O Wrote down the answers I gave
  - O Answered the questions for me
  - O Translated the questions into my language
  - O Helped in some other way

### THANK YOU

Thanks again for taking the time to complete this survey! Your answers are greatly appreciated.

When you are done, please use the enclosed postage-paid envelope to mail the survey to:

DataStat, 3975 Research Park Drive Ann Arbor, MI 48108



