State of Mississippi Office of the Governor

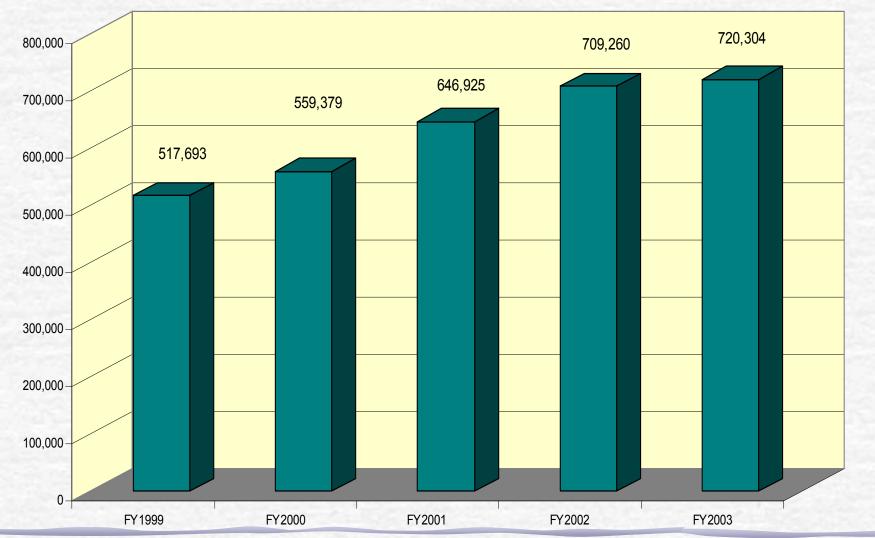
Division of Medicaid



Rica Lewis-Payton Executive Director

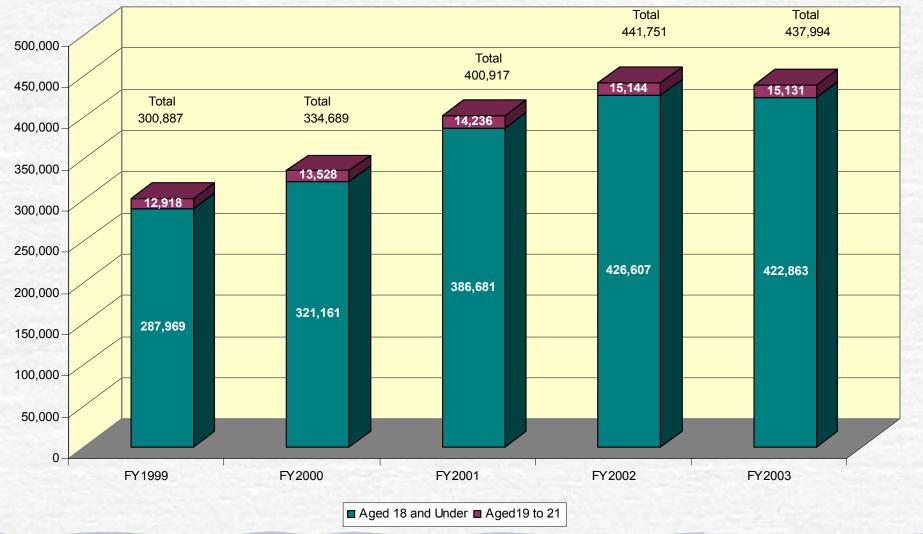
Total Medicaid Certified Eligibles





Eligibles 21 Years and Under

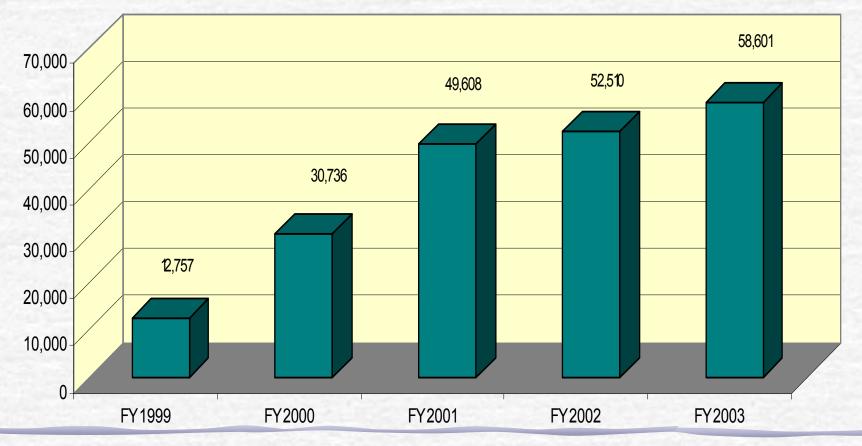




*Does not include CHIP



Children's Health Insurance Program (CHIP) Enrollment





Cost Saving Initiatives

ď,

- Decreased AWP to 12%.
- Rx limit to 34 day supply.
- Dispensing fee reduced to \$3.91.
- Mandated equivalent generic drugs.
- Dually eligibles' claims submitted to Medicare first.
- Reduced reimbursement rate by 5%.
- Hosp. bed assessment \$1.50/day.
- LTC assessment increased to \$4.00/day.
- Established a P&T Committee.

- One pair of eyeglasses every 5 years.
- Eliminated HealthMACS.
- Disease Management Program.
 - Five prescriptions per month with an additional 2 available w/PA.
 - **Expanded Rx PA.**
- Eliminated transportation payments to family and attendants.
 - Limited svcs to pregnant women.
- ER redirection.
- Max. co-pay schedule.

Disease Management Program

(As of August 31, 2003)

Asthma
Diabetes
Hypertension
DM Active Total

NurseLine

22,222

Enrollees

21,732

8,651

4,282

34,665

Projected Annual Savings - \$8.4 million

Home Delivered Medications

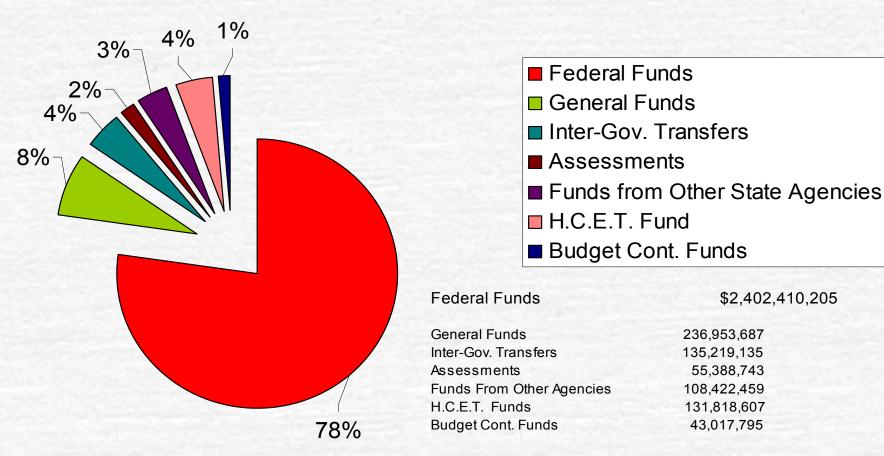
(As of August 31, 2003)

Beneficiaries

Division of

Medicaid FY 2003 Funding Sources





Sub Total of State Match

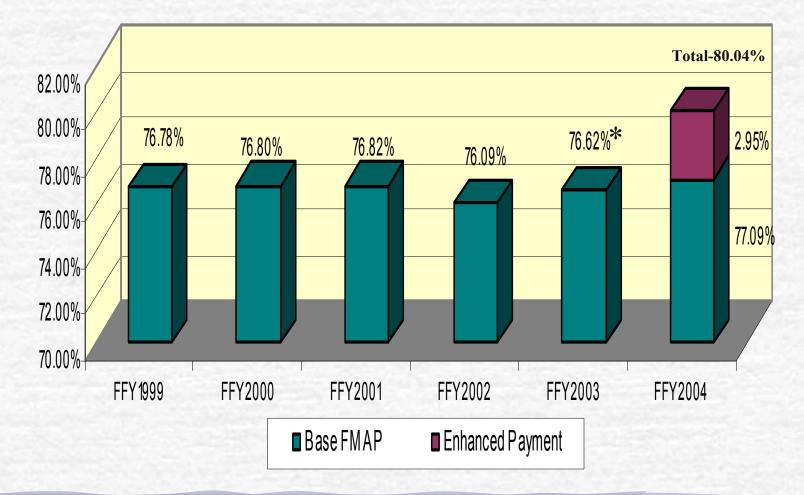
\$710,820,426

TOTAL

\$3,113,230,631



Federal Medical Assistance Participation (FMAP) Rate

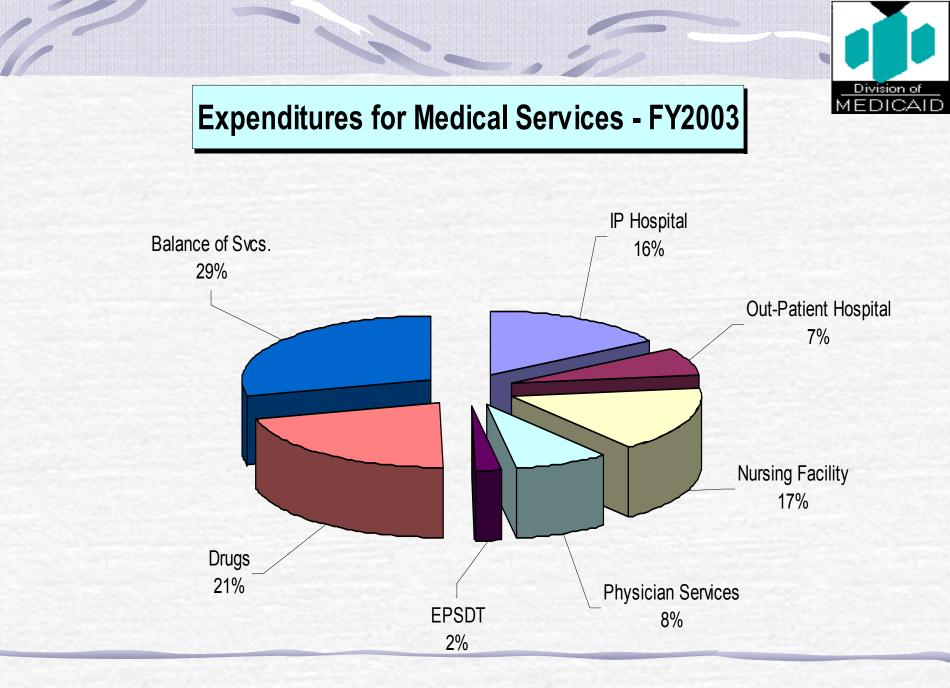


* There was a 2.95% enhancement for April – June, FY2003

Total Medicaid Annual Expenditures with Total General Fund Annual Expenditures



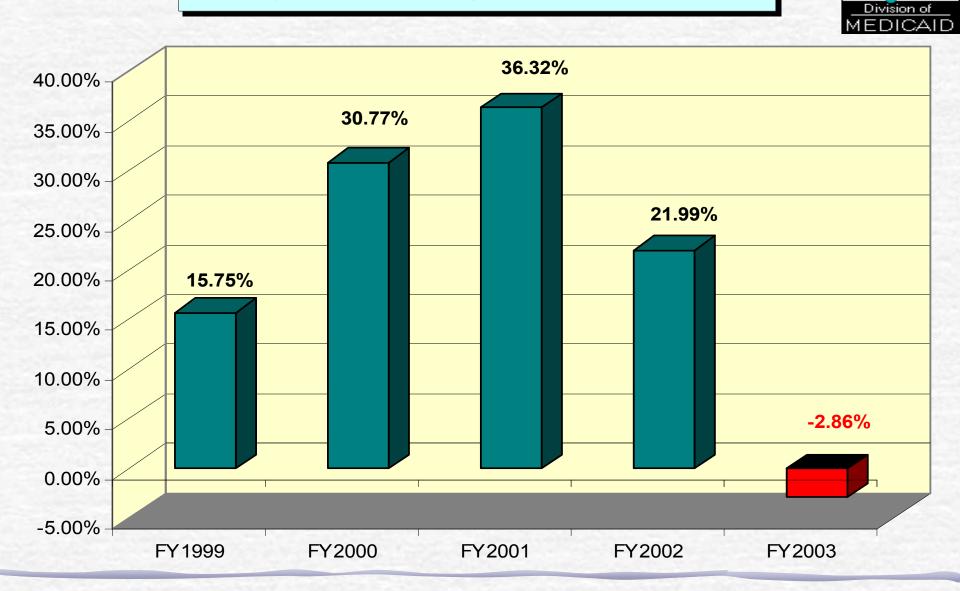
9



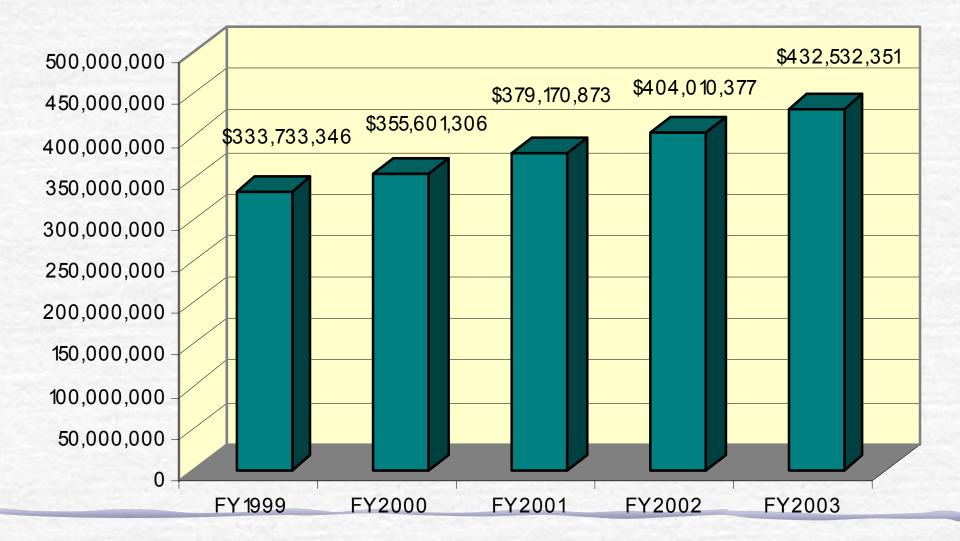




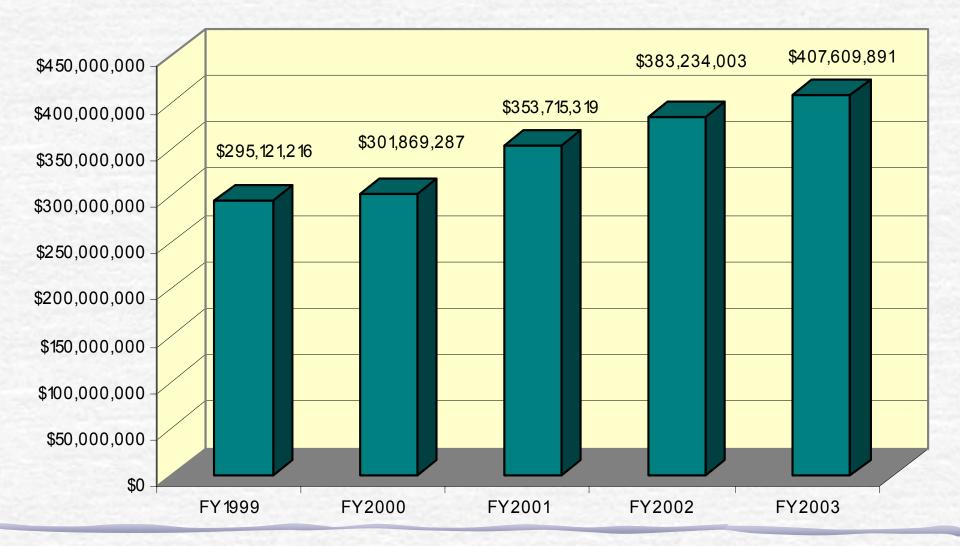
Pharmacy Expenditure Changes from Previous Fiscal Year







In-Patient Hospital Expenditures

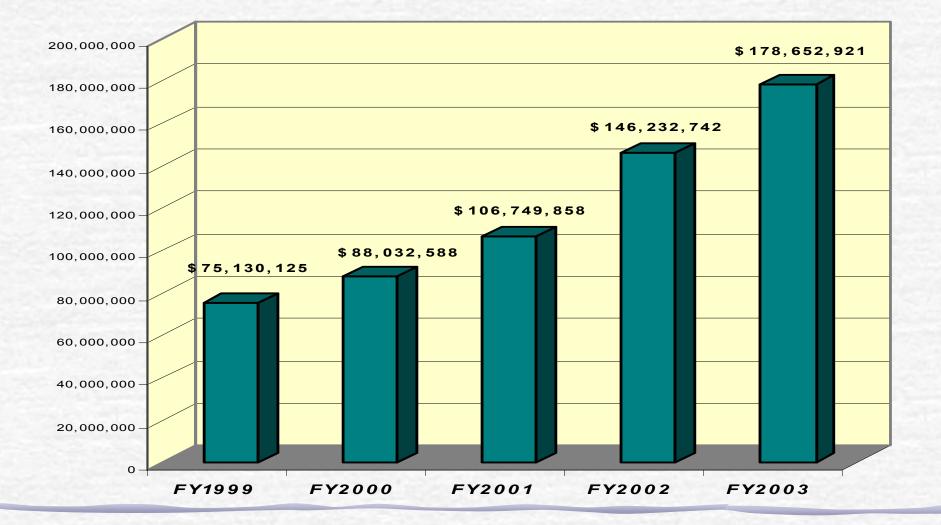


Division of MEDICAI

Physician Expenditures









FY 2003 Administrative Expenditures Compared to Appropriation

EXPENDITURE	FY 2003	FY 2003	Difference
CATEGORY	Appropriation	Expenditures	Over (Under)
SALARIES	\$27,212,227	\$21,897,712	\$5,314,515
TRAVEL	722,610	439,992	282,618
CONTRACTUAL	81,578,007	72,943,566	8,634,441
COMMODITIES	844,734	817,312	27,422
CAP. OUTLAY OTH			
EQUIPMENT	944,955	781,611	163,344
TOTAL	\$111,302,533	\$96,880,193	(\$14,422,340)

The unspent administrative funds were shifted to S,L,&G to purchase additional medical services for Medicaid recipients.



Division of Medicaid FY 2005 Budget Request

Funding Categories	Actual FY 2003	FY 2004 Appropriation	FY 2005 DOM Request
GENERAL FUNDS	\$236,953,687	\$246,855,284	\$337,082,546
H.C.E. FUNDS	131,818,607	57,752,630	57,752,630
BUDGET CONT. FUNDS	43,017,795		
SHORTFALL *	13,200,000	90,227,262	
TOTAL FUNDS	\$424,990,089	\$394,835,176	\$394,835,176

* - FY03 and FY04 shortfall covered by the additional FMAP.